


Keep a visual record of your audiobooks! For the large boxed area, insert a cropped screenshot of the book title (or draw it or simply write the text). Use the small rectangular section to record the app used or anything else you'd like to track (consider color coding!).




Keep a visual record of your audiobooks! For the large boxed area, insert a cropped screenshot of the book title (or draw it or simply write the text). Use the small rectangular section to record the app used or anything else you'd like to track (consider color coding!).




Keep a visual record of your audiobooks! For the large boxed area, insert a cropped screenshot of the book title (or draw it or simply write the text). Use the small rectangular section to record the app used or anything else you'd like to track (consider color coding!).



Keep a visual record of your audiobooks! For the large boxed area, insert a cropped screenshot of the book title (or draw it or simply write the text). Use the small rectangular section to record the app used or anything else you'd like to track (consider color coding!).



Keep a visual record of your audiobooks! For the large boxed area, insert a cropped screenshot of the book title (or draw it or simply write the text). Use the small rectangular section to record the app used or anything else you'd like to track (consider color coding!).



Keep a visual record of your audiobooks! For the large boxed area, insert a cropped screenshot of the book title (or draw it or simply write the text). Use the small rectangular section to record the app used or anything else you'd like to track (consider color coding!).

